











Review unit 11, 12






Full name: _____

Class: 2/ _____

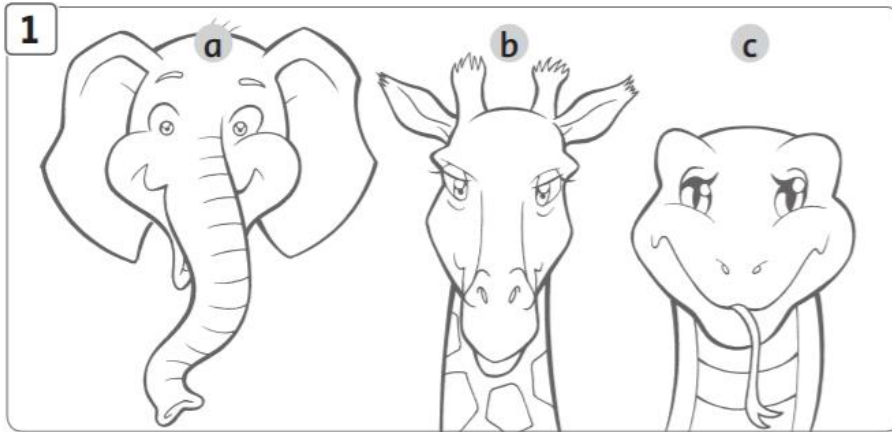
PART 1: Look and read. Put a tick (✓) or a cross (x) in the box.

1.		This is rice.	<input type="checkbox"/>	6.		They're carrots.	<input type="checkbox"/>
2.		This is a lion.	<input type="checkbox"/>	7.		She doesn't like monkeys.	<input type="checkbox"/>
3.		This is a meat.	<input type="checkbox"/>	8.		This is bread	<input type="checkbox"/>
4.		This is a snake.	<input type="checkbox"/>	9.		This is a zebra.	<input type="checkbox"/>
5.		This is yogurt.	<input type="checkbox"/>	10.		This is an ice cream.	<input type="checkbox"/>

PART 2: Look at the pictures. Look at the letters. Write the words. (2.5 ms)

1.		_____	<div>o g y u r t</div>
2.		_____	<div>r e b a d</div>
3.		_____	<div>e a m t</div>
4.		_____	<div>c i e r</div>
5.		_____	<div>a r c r t o s</div>


PART 3: Color and write.



1 a elephant

b _____

c _____



2 a _____

b _____

c _____

PART 4: Look at the picture then write Yes or No.

1. Billy likes carrots. _____
2. They're in the living room. _____
3. Billy likes yogurt. _____
4. There are five people in the family. _____
5. Mom has curly hair. _____
6. Dad is wearing glasses. _____
7. Rosy has short hair. _____



Chữ kí PH